





Designed by: Harvest Link International

All Rights Reserved No part of this catalogue may be reproduces in any form or by any electronic or mechanical means including information storage and retrival systems without permission in writing from the publisher. Under the principle of continuous research and innovation, all the product materials specifications and designs are subject to change without prior notice.

Printer colors may vary from colors of actual samples. Please subject to the actual color samples.



TAIWAN Harvest Excel International Pte Ltd

No.42, 37th Road Taichung Industrial Park Xitun Dist. Taichung City 40768 Taiwan T +886 4 2358 0698 F +886 4 2350 4897 harvest.koh@gmail.com www.harvestlink.com

SINGAPORE

Harvest Link International Pte LTD

53 Ubi Avenue 3,#03-52
Paya Ubi Industrial Park
Singapore 408934
T +65 6745 6081
F +65 6748 3280
info@harvestlink.con
christina@harvestlink.com
christina_koh@harvestlink.com



IMME


Modern Furniture

About IMME

The ergonomic perforated shell not only offers an attractive design, it allows for enhanced air flow and reduce the weight. The radius conforms to your back for maximum comfort. Swey series also is a collection of versatile chairs that come in 7 different colors with a varied range of bases to offer durable frame structure and different purpose frame design to fit in your own surroundings.

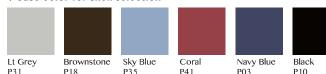


New innovative combination of elegance and modern lines IMME shape flow of îMME to fit in the place where it was.









IMME-1-PP

4 Leg Chair with Silver Frame

- Ø18x 2 mm Cold-Rolled Tubular Steel Frame
- Upholstered Seat
- Colorfully High Impact Polypropylene Shell
- Perforated Shell for enhanced comfort
- Silver/ black/ Chrome Powder-Coated Frames
- Durable Nylon Glides
- · Stack for storage










White















P10



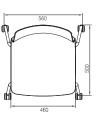
White P08

IMME-1C-PP

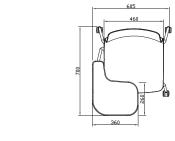
Caster Chair

- Ø18x 2 mm Cold-Rolled Tubular Steel Frame
- Colorful High Impact Polypropylene Shell
- Upholstered Seat
- Perforated Shell for enhanced comfort
- Permanent Ganging attached to chair
- 2" Dual Wheel Casters
- Silver/ Black/ Chrome Powder-Coated Frames
- Stack for storage
- Writing table can be set on right/ left side
















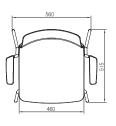


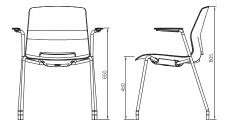
IMME-1L-PP

4 Leg Arm Chair


- Ø18x 2 mm Cold-Rolled Tubular Steel Frame
- Upholstered Seat
- Colorful High Impact Polypropylene Shell
- Perforated Shell for enhanced comfort
- Silver/ Black/ Chrome Powder-Coated Frames
- Durable Nylon Glides









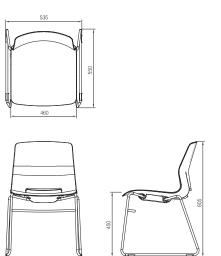


IMME-2-PP

Sled Chair

- 14mm Solid Steel Rod
- Colorful High Impact Polypropylene Back
- Perforated shell for enhanced comfort
- Protective Floor Glides w Permanent Ganging
- Stack for storage
- Upholstered seat








Minimalistic style matches any architectural surroundings.















White P08

IMME-5-PP

4 Star Base

- Aluminum die casting base
- Upholstered Seat
- Colorful High Impact Polypropylene Back
- Perforated shell for enhanced comfort
- Durable Nylon Glides
















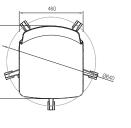
IMME-4-PP-NP2

Office Chair with Gas Lift High Adjustable

- Upholstered seat
- · Perforated shell for enhanced comfort
- Gas Lift Seat Ht. Adjustment
- Colorful High Impact Polypropylene Shell
- Dual Wheel Casters
- Black/ Grey Nylon Five Star Base
- Seat Height Adjust: 400mm to 510mm












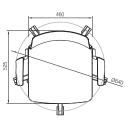


IMME-4-PP-NP2-PL

Office Chair with Arm and Gas Lift High Adjustable


- Upholstered seat with arm
- · Perforated shell for enhanced comfort
- · Gas Lift Hight Adjustment
- Colorful High Impact Polypropylene Seat and Back
- · Dual Wheel Casters
- Aluminum Five Star Base with caster with polish
- Seat Height Adjust: 400mm to 510mm







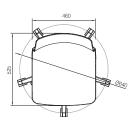


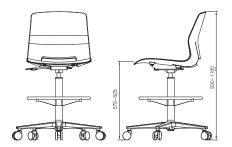


IMME-4H-PP-NP2

Office Chair Stool


- Upholstered seat
- Perforated shell for enhanced comfort
- Gas Lift Seat Ht. Adjustment
- Ø18x 2 mm round steel tubing frame 16 gauge
- Colorful High Impact Polypropylene Seat and Back
- Dual Wheel Casters
- Nylon/ Aluminium Five Star Base
- Seat Height Adjust: 570mm to 825mm











IMME-1H-PP-SV-25" (30")

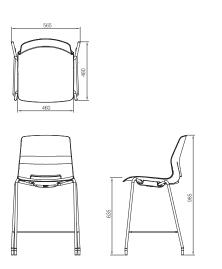
Stool-630/750mm

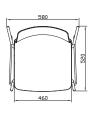
- Upholstered seat
- Perforated shell for enhanced comfort
- Height Stool 630/ 750mm Seat Height
- Stack for storage
- Floor Glides





White P08
























IMME-3H-PP-SV

Stool with Round Foot Ring-750mm

• Upholstered seat

- Perforated shell for enhanced comfort
- Colorful Height Stool 30" Seat Height
- Floor Glides





